email: info@riverside-furniture.com

## Maisie Home Office Assembly Instructions

## Made in Viet Nam

Page 1 of 2

## Warning: Be sure to check all packing material carefully for small parts, which may have come loose inside the carton during shipment. To prevent possible scratches and damage, this furniture MUST

- To prevent possible scratches and damage, this furniture MUST BE ASSEMBLED BY TWO PEOPLE on a soft surface such as a blanket or carpet.

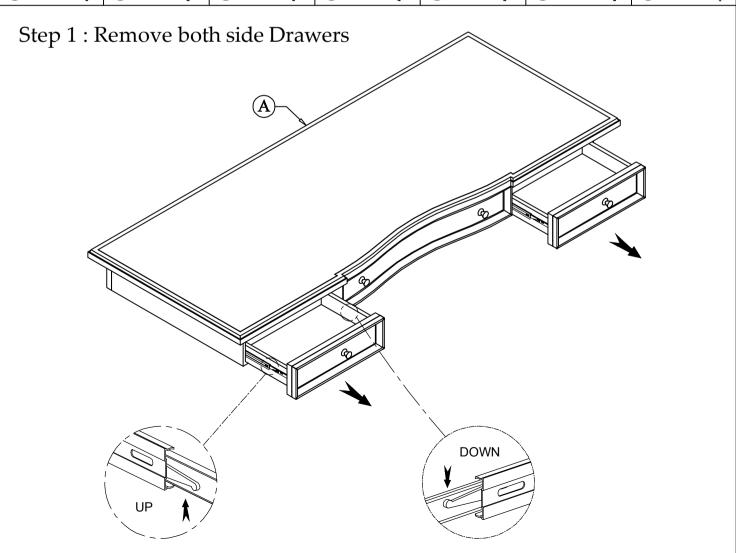
Important Use Information: We recommend using coasters, placemats and trivets when placing hot or cold containers on this item. It is also recommended to quickly cleanup any spills to minimize exposure to moisture. Doing so will prolong the life and look of the item for many years.



50231 Writing Desk

## Components and Hardware List





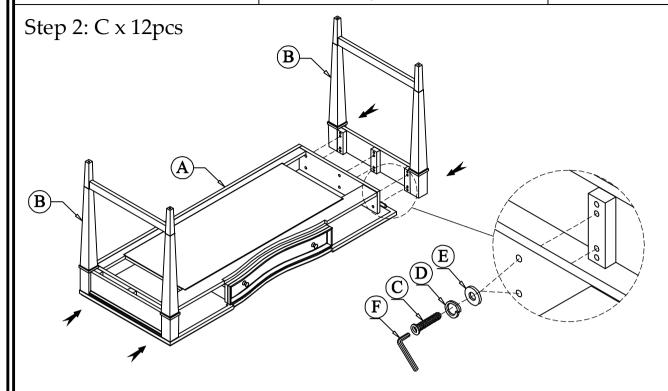
Riverside

email: info@riverside-furniture.com

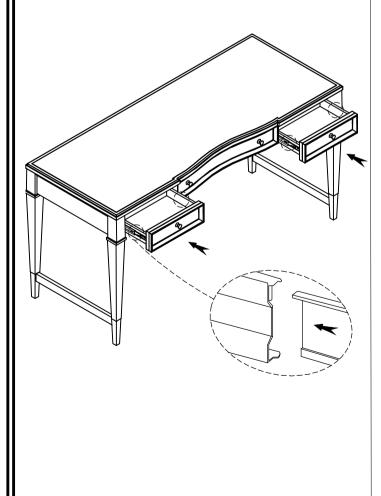
Maisie Home Office Assembly Instructions Page 2 of 2

Made in Viet Nam

50231 Writing Desk



Step 3: Attach both side drawers



Step 4

Furniture Tipping Restraint Kit inside bag

